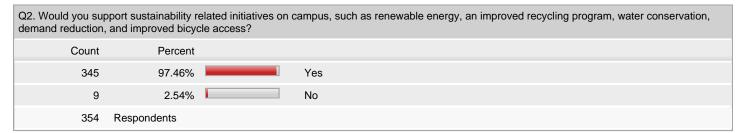
ASUU Sustainability Survey

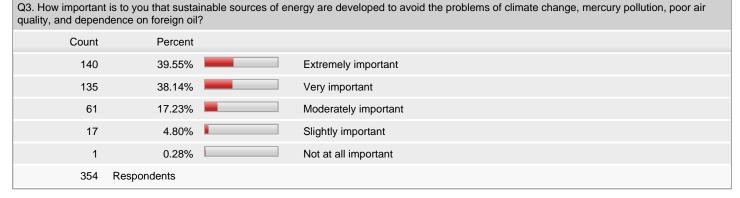
Description: Please give Tayler Clough access. **Date Created:** 10/13/2008 11:29:02 AM

Date Range: 10/15/2008 12:00:00 AM - 10/24/2008 11:59:00 PM

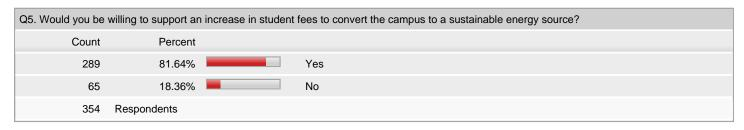
Total Respondents: 361

Q1. What is your academic standing?					
Count	Percent				
88	24.38%		Freshman		
61	16.90%		Sophomore		
85	23.55%		Junior		
92	25.48%		Senior		
23	6.37%		Graduate student		
12	3.32%		Other		
361	Respondents				





Q4. Which area would you most likely support for a student fee increase? (Check all that apply)							
Count	Respondent %	Response %					
59	16.67%	10.41%		Intramural program			
110	31.07%	19.40%		Study abroad			
160	45.20%	28.22%		Campus sustainability			
127	35.88%	22.40%		Health insurance			
55	15.54%	9.70%		Student government			
56	15.82%	9.88%		Other			
354	Respondents						
567	Responses						



Q6. How much would you be willing to pay per semester?						
Count	Percent					
5	1.73%		\$0			
64	22.15%		\$1 - \$5			
80	27.68%		\$6 - \$10			
49	16.96%		\$11 - \$15			
91	31.49%		\$16 - \$20			
289	Respondents					