Qualtrics Handouts for LiaisonsFall 2022



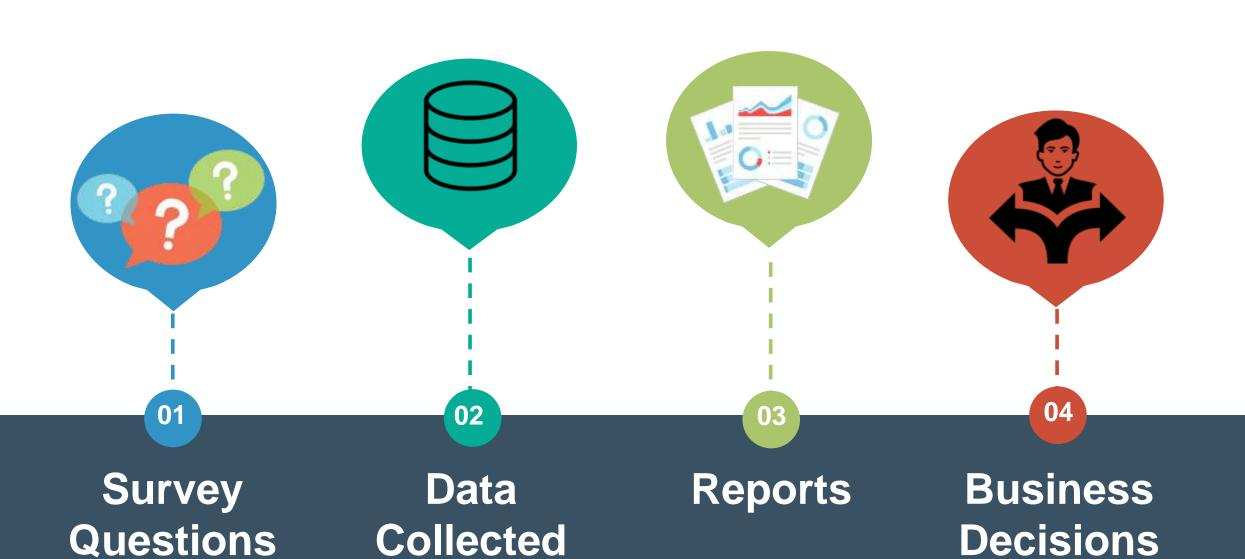
Quick help and reference for



The goal of a survey project is ultimately to make informed business decisions



We create surveys to make good decisions



PLAN & DESIGN

- Start planning at a high level.
- Define the structure of your questions.
- Think about the data that you will need to make decisions.





STAKEHOLDERS

- Have the decision-makers in mind.
- ✓ Think about the metrics stakeholders will use.
- ✓ Think about what you want to inform as a result of your survey.

LIMIT SURVEY LENGTH

- Respondents have a limited amount of time.
- Less questions is always best.



MAKE IT EASY FOR USERS

- Limit open-ended questions.
- Caution with grids/matrix tables.

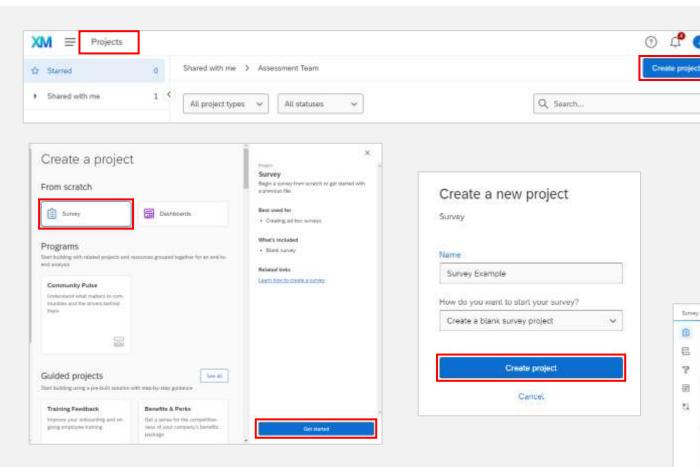


Carefully design answers.

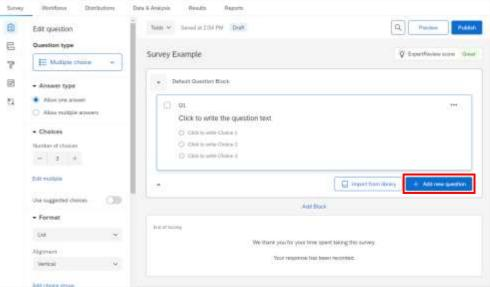
qualtrics.**

How to: Create a new Survey





- 1 Within the Projects option, click Create project
- 2 Select option **Survey** and then click **Get Started**
- 3 Type a custom name for Survey Project and click Create project
- 4 now start adding questions to your survey

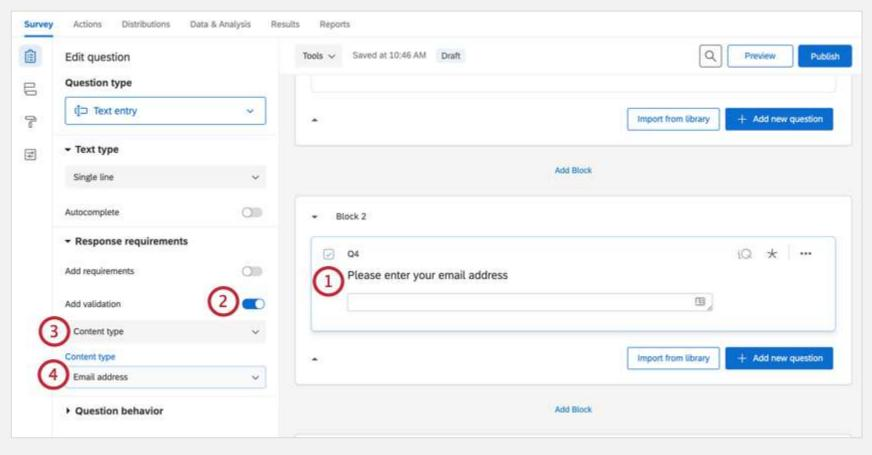




Here we come with some quick tips

How to: set content validation on a question

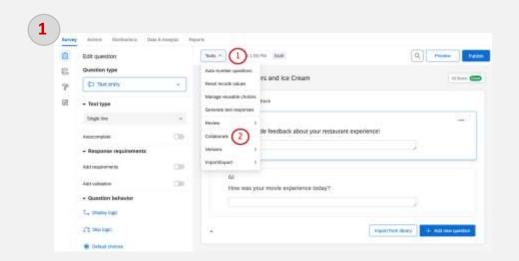


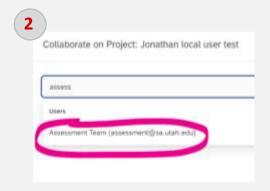


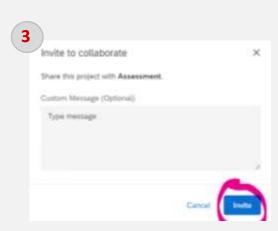
- **1** Select your question
- 2 Enable Add validation
- **3** Select **Content Type**
- **4** Choose your content type to base the validation on.

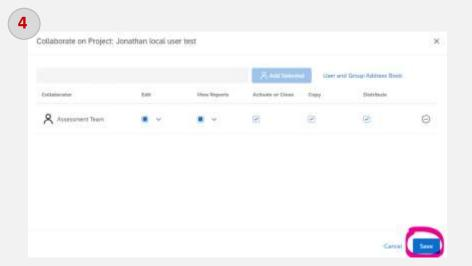
How to: **share or collaborate** a project







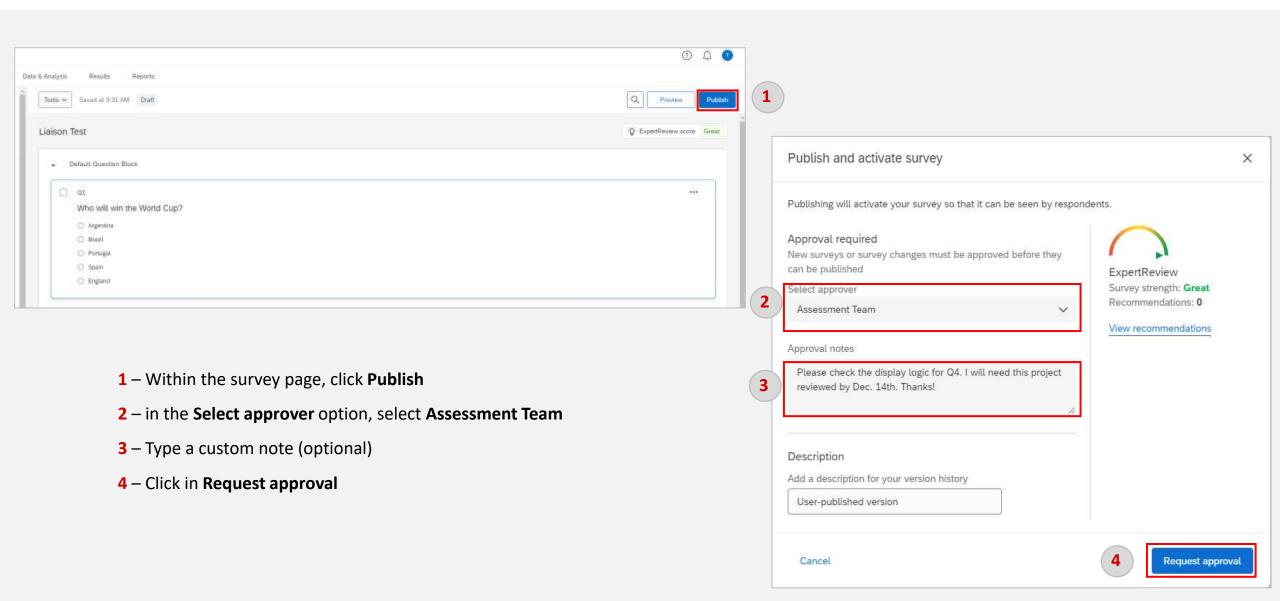




- 1 Within the project's Survey tab, click **Tools** and then **Collaborate**
- **2** Type the username. To share (collaborate) with assessment team, type **assessment@sa.utah.edu**
- **3** Type a custom message and click **Invite**
- **4** Select the checkboxes for the permissions you want to grant and then click **Save**.

How to: **Publish** a Survey

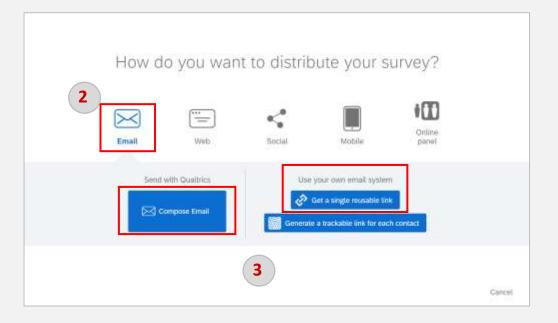




How to: **Distribute** a Survey

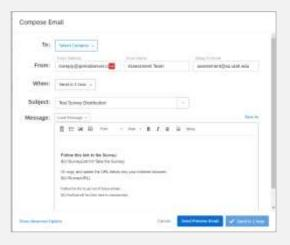






- **1** Within the survey page, click the menu option **Distributions**
- 2 in the pop-up window select Email
- **3** Select the option that you want to use.

Send with Qualtrics



Send with own email system

aste this reusable link into emails or onto a website; it can't be t spondents	tracked, and can't be used to identify
https://utahsa.arii.cuatrics.com/jle/form/SV_4GefbwyDglnkoU	0
Read-only	*

Do you have 30 minutes?

Highly recommended online course



- Understand stages of a survey
- Why planning a project is important
- Plan with outcomes in mind
- Best practice design principles

